



## Android System Configuration W



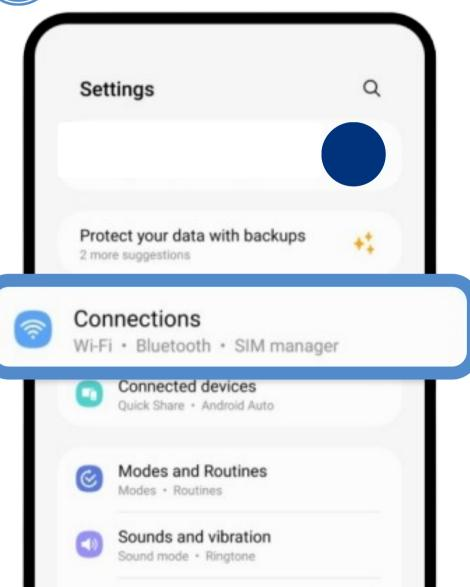


Android System Configuration (Scan to enable)

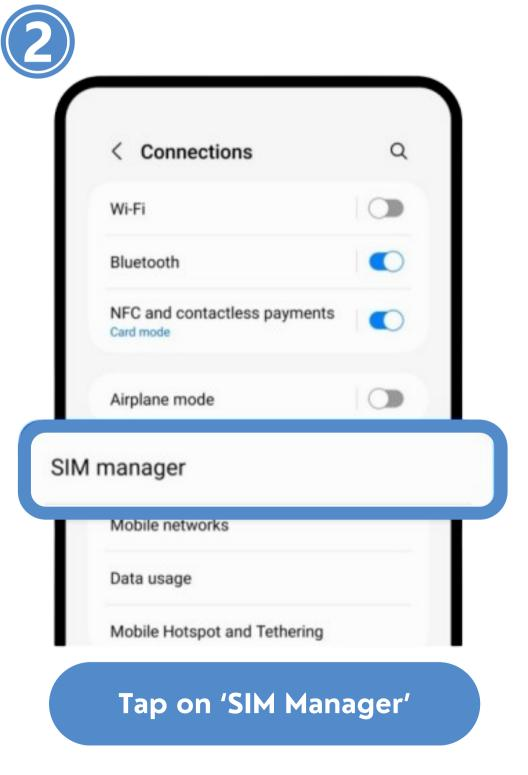
# Android System Configuration (Scan to enable)



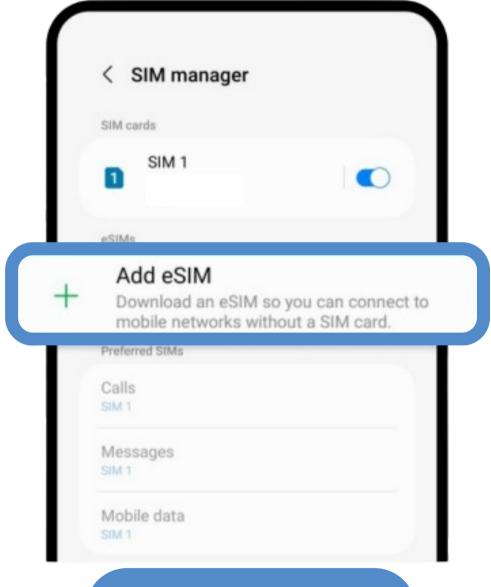




Enter settings and Tap on 'Connection'







Tap On 'Add eSIM'

# Android System Configuration (Scan to enable)

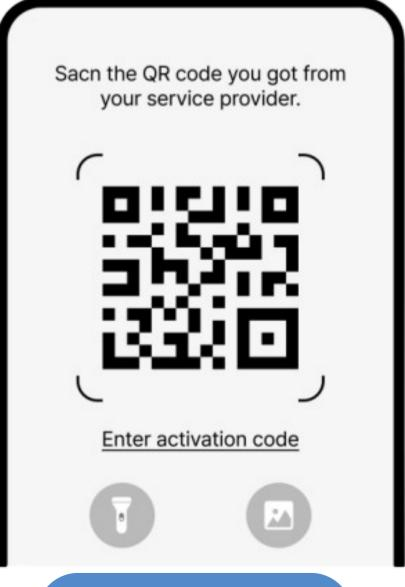




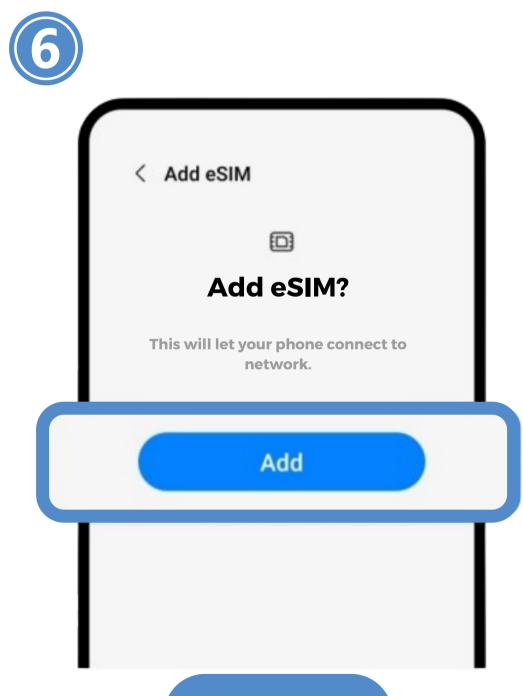


< Add eSIM Searching for eSIMs... Other ways to add eSIMs Scan QR code from service provider

Tap on 'Scan QR Code from service' provider'



**Scan QR Code** 

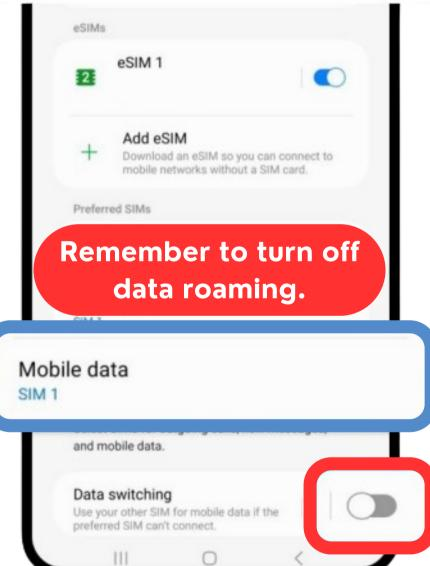


Tap 'Add'

# Android System Configuration (Scan to enable)







Select the SIM to use for mobile data.

SIM 1

eSIM 1

Chatting+ conversations use the preferred SIM for mobile data, not the preferred SIM for messages.

If you change your preferred SIM for mobile data, you'll no longer be able to take part in Chatting+ group chats joined while using your

Apply

After selecting eSIM, apply and return to

mobile data.

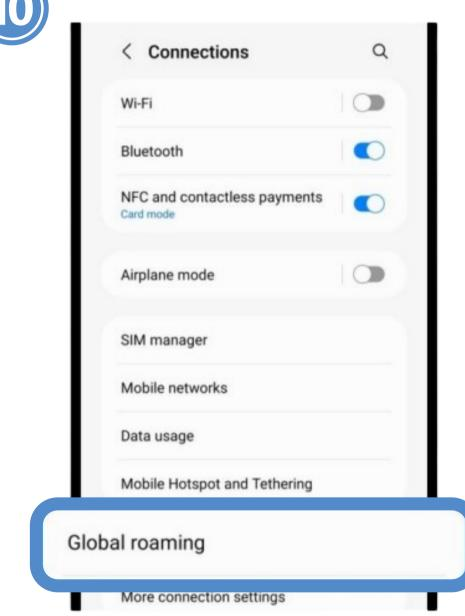


Tap on 'Mobile Data'

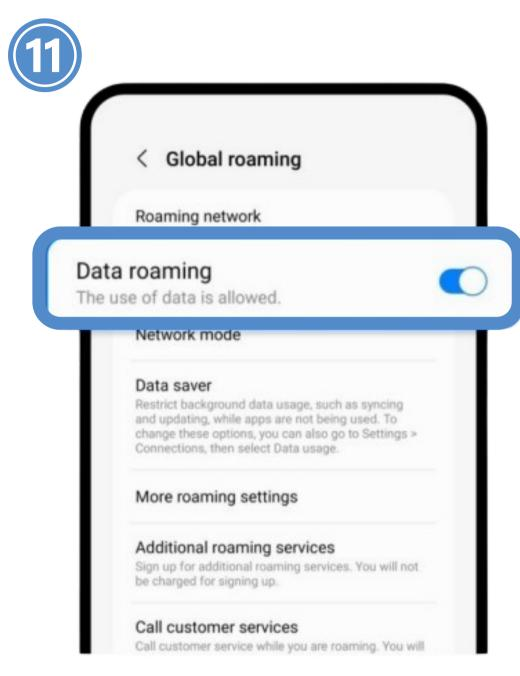
Make sure that eSIM is selected

## Android System Configuration (Scan to enable)





Tap on Global roaming



Turn on Data Roaming



Agree to the terms and conditions, confirm the APN matches with those on the "APN & NETWORK OPERATOR LIST".

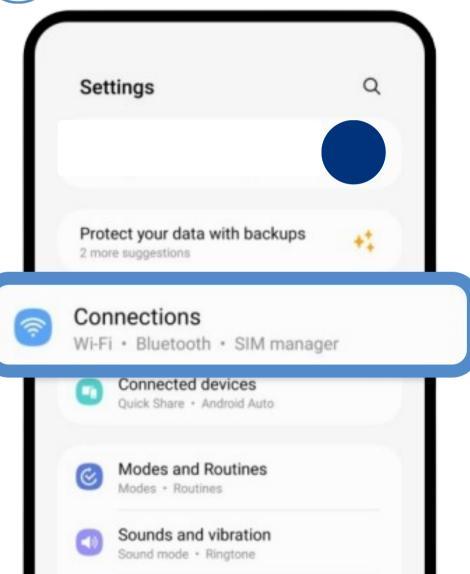
Once eSIM setup is completed, and now you can enjoy data services



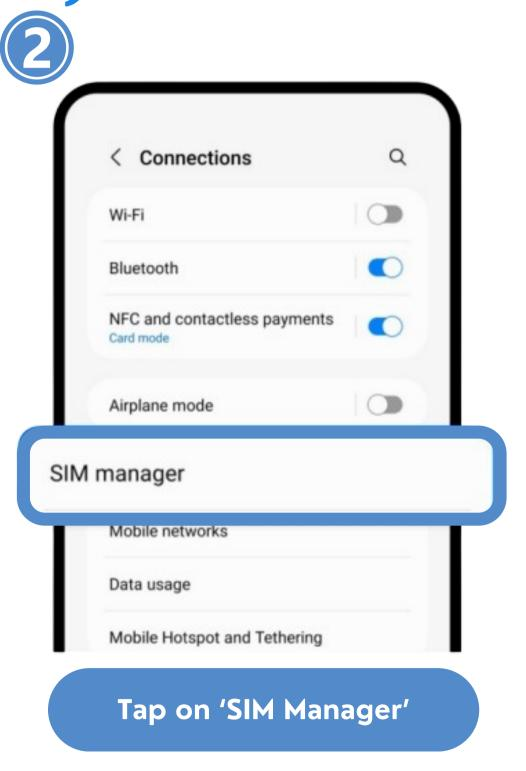
Android System Configuration (Manually activate)

# Android System Configuration (Manually activate)



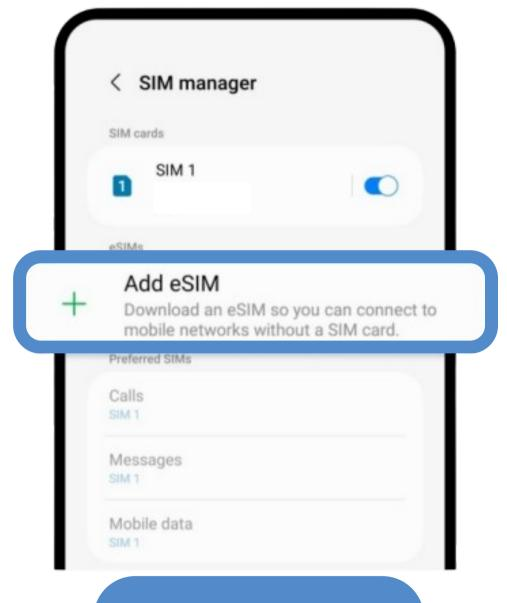


Access settings and tap on 'Connection'.







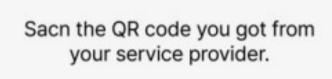


Tap On 'Add eSIM'

# Android System Configuration (Manually activate)







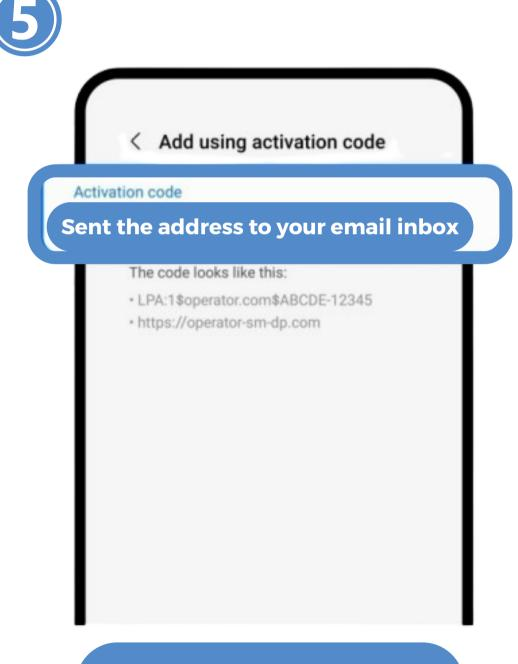
\_

**Enter activation code** 

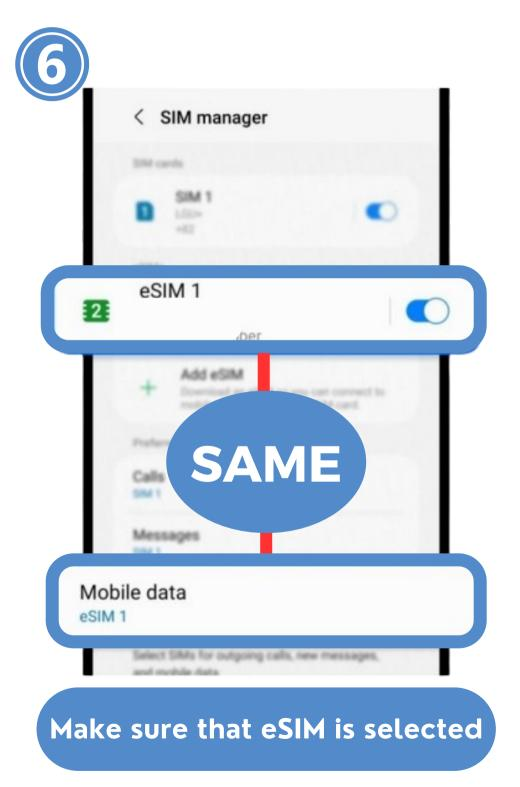




Tap on 'Enter Activation Code'



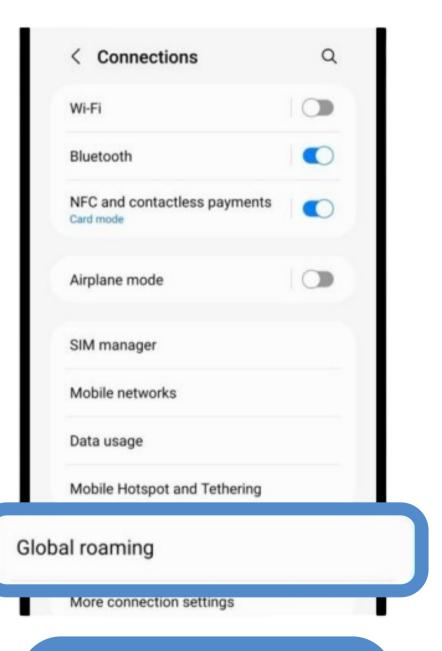
**Enter the activation code** 



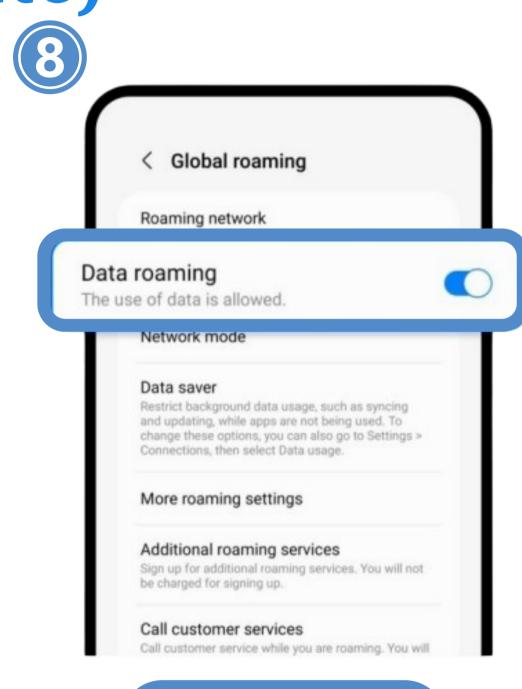
Android System Configuration (Manually activate)







Tap on 'Global roaming'



Turn on data roaming.



Agree to the terms and conditions, confirm the APN matches with those on the "APN & NETWORK OPERATOR LIST".

Once eSIM setup is completed, and now you can enjoy data services



(ICCID PREFIX 8985207)

Country / Region	Service Provider	Network	APN
Korea	SK Telecom	5G / 4G / LTE	3gnet
Japan	Softbank / KDDI		
China	China Unicom		
Singapore	Star Hub		
Cambodia	Metfone		
Indonesia	Indosat / 3 Indonesia		
Philippines	Globe		
Hong Kong	3НК		
Macau	СТМ	4G/ LTE	
Malaysia	DIGI		
Thailand	DTAC		
Australia	Optus		
New Zealand	2degree		
Vietnam	Viettel		



Country / Region	Service Provider	Network	APN	
Korea	SK Telecom			
Japan	Softbank / KDDI			
Taiwan	Chunghwa Telecom / Taiwan Mobile			
China	China Unicom			
Macau	СТМ			
Hong Kong	CSL			
Singapore	SingTel			
Malaysia	DIGI/ Maxis	4G/ LTE	mobile	
Thailand	AIS/ DTAC			
Australia	Optus			
New Zealand	Telecom NZ			
Cambodia	Hello Axiata			
Indonesia	Telkomsel			
Philippines	Globe			
Vietnam	Vietnamobile			



**OPERATOR LIST** 

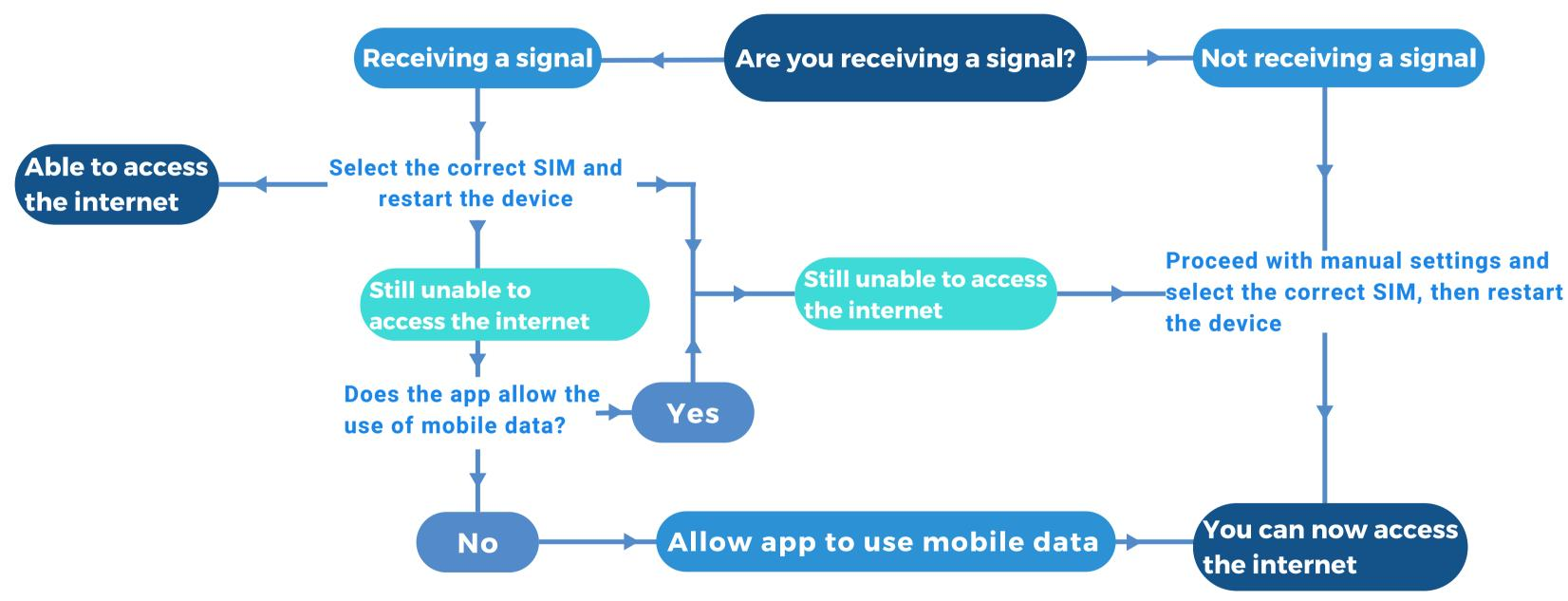
### **ICCID PREFIX 8985231**

Country / Region	Service Provider	Network	APN
Taiwan	Chunghwa Telecom	4G/ LTE	CTExcel
China	China Telecom		
Macau	China Telecom		
Hong Kong	CSL		

### **ICCID PREFIX 8985219**

Country / Region	Service Provider	Network	APN
Hong Kong	CSL	5G / 4G/ LTE	mobile

### STILL UNABLE TO ACCESS THE INTERNET? CHECK YOUR DATA ROAMING SETTING?





### CONTACT US



I still can't use it!!

You can contact us using the following methods.









**IMC Networks** 



+852 6922 7399

